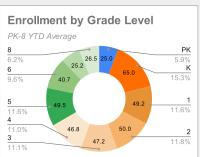
CWC Kansas City Executive Director's Report - District Dashboard

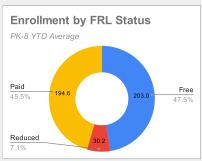


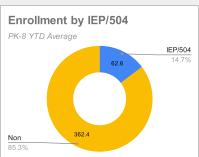


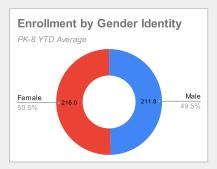
Enrollment

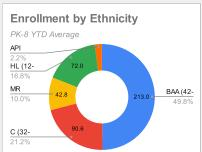


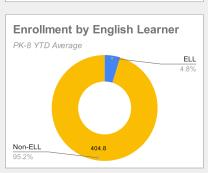


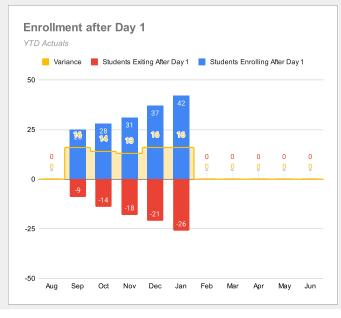


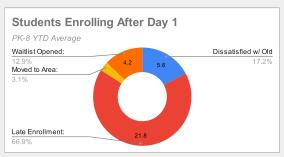


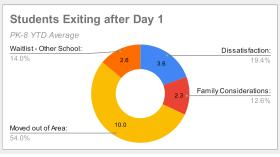












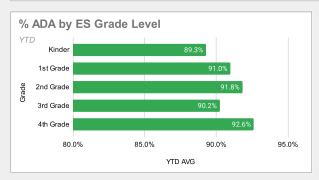
CWC Kansas City Executive Director's Report - District Dashboard

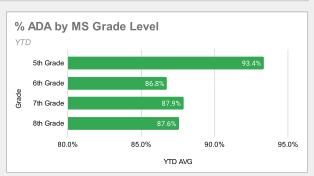




ADA

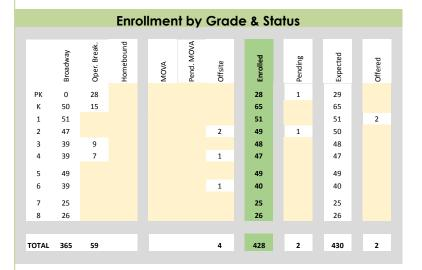






Citizens of the World Kansas City Executive Director's Report - District Dashboard January 2025

Enrollment and Demographics



(
Male	211	49%
Female	217	51%
	428	100%

Ethnicity					
BAA (42-48%)	214	50%			
C (32-38%)	90	21%			
MR	42	10%			
HL (12-18%)	73	17%			
API	9	2%			
	428	100%			

FI	RL Statu	s
Free	226	53%
Reduced	33	8%
Paid	169	39%
Unknown	0	0%
	428	100%

FRL Rate: 61% (50% Goal)

Special	Educa	lion
IFP/504	73	17%

English Lang. Learner

Attendance

Elementary (PK-4)

 ADA
 Att %

 Kinder:
 58.58
 89.3%

 1st Grade:
 44.26
 91.0%

 2nd Grade:
 45.94
 91.8%

 3rd Grade:
 42.37
 90.2%

 4th Grade:
 43.58
 92.6%

 234.73
 90.9%

<u>>90%</u> <u>>85%</u> 61.5% 80.4%

Middle School (5-8)

 Sth Grade:
 46.29
 93.4%

 6th Grade:
 35.12
 86.8%

 7th Grade:
 22.13
 87.9%

 8th Grade:
 23.23
 87.6%

 126.77
 89.4%

<u>>90%</u> <u>>85%</u> 60.5% 77.0%

Student Mobility

Students Enrolling After Day 1

Dissatisfied w/ Old School: 12
Late Enrollment: 24
Moved to Area: 1
Re-Enrolling at CWCKC:
Waitlist Opened: 5

Students Exiting After Day 1